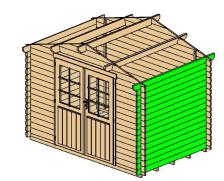


Denver 1 11/8" (110 1/4"x70 7/8")		W	'all A	Cut
Wall A	Mark	Profile	Count	
				0
	ALG 1	28x114	15	78 3/4"
	ATL 1	28x119	1	86 5/8"
A ⁺ TL 1 A ⁺ LG 1		Log Pr Profile	ofile Wa	ll A Profile
		TTOTILE		Troffic
A ¹ LG 1 A ¹ LG 1	28x	114		
3 15/16" 78 3/4" 3 15/16" 1 90417	28x	119		

Denver 1 11/8" (110 1/4"x70 7/8")

Wall B

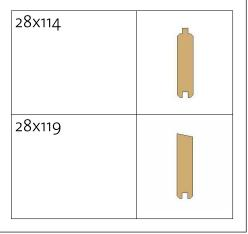


Wall B					
			Cut		
Mark	Profile	Count	Length		

BLG 1	28x114	15	78 3/4"
BTL 1	28x119	1	86 5/8"

1		
	B_TL 1	
	B_LG 1	
	B LG 1	U)
	B LG 1	U
	B LG 1	
	B LG 1	
	B_LG 1	
	B LG 1	
	B LG 1	
	B_LG 1	
	B LG 1	
3 15/16"	78 3/4"	3 15/16"
	1 - J' -	
11		11

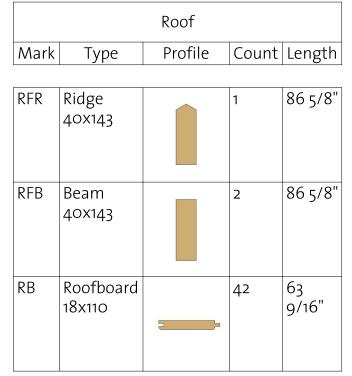
Log Profile Wall B			
Profile	Profile		

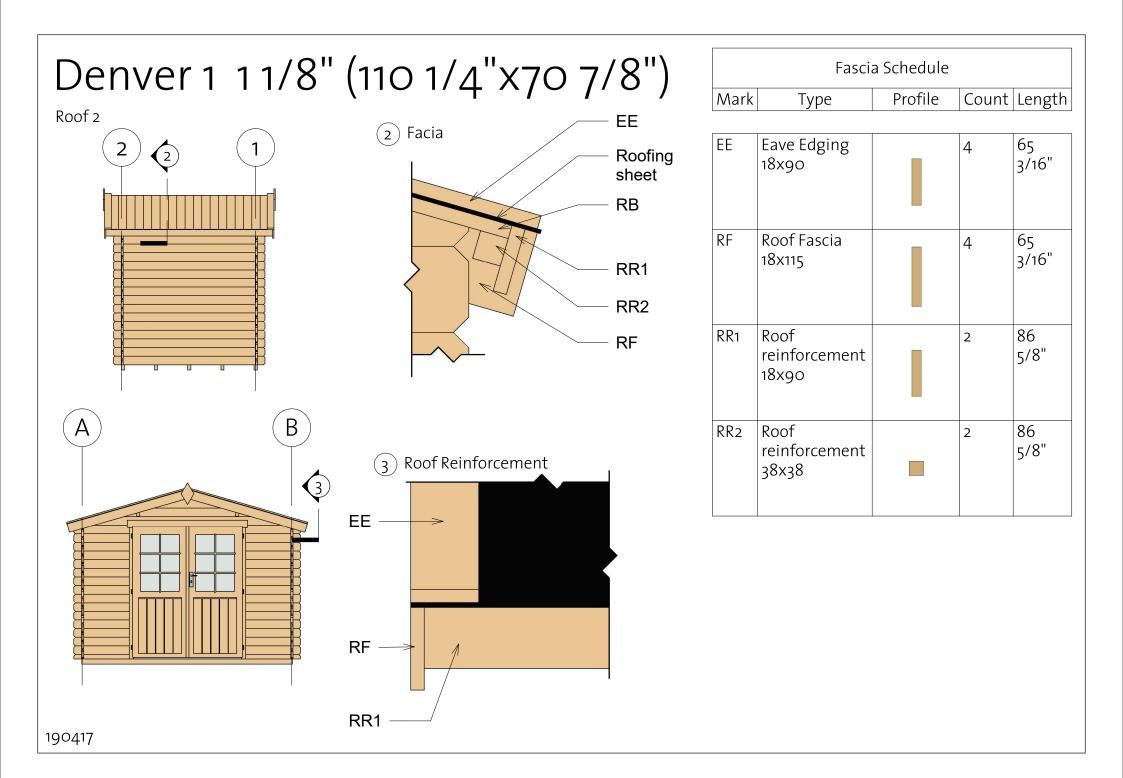


190417

Roof 1 RB RFB RFR

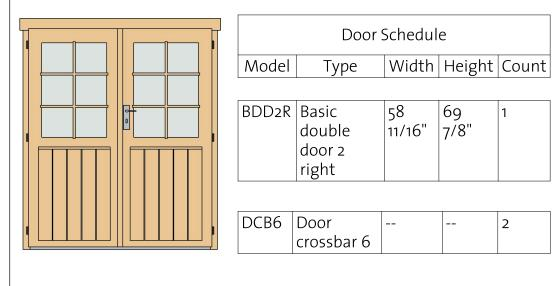
Denver 1 11/8" (110 1/4"x70 7/8")





Denver 1 11/8" (110 1/4"x70 7/8")

Extras



Туре	Count	Lenght
Windboard 18x40	4	86 5/8"

Name Type Count

Hitblock	11 13/16"-15 3/4"	
Screws	3/16" x 2 3/4"	10
Bolts	M5/16" x 2 3/8"	12
Screws	1/16" x 5 1/2"	25
Nails	1/4" x 1 9/16"	25
Screws	3/16" x 1 9/16	75
Screws	3/16" x 2"	290

Family	Count

Romb	2

Denver 1 11/8" (110 1/4"x70 7/8") List of all items 1

Impregnated foundation beams				Floor Schedule					
Mark	Туре	Profile	Count	Length	Mark	Туре	Profile	Count	Length
IFB	IFB 40x70		5	109 13/16"	FB	FB 18x110		26	68 1/2"
					BB1	BB 20x40		2	110 1/4"
					BB2	BB 20x40		2	70 7/8"
		Roof				Fas	cia Schedul	e	
Лark	Туре	Profile	Count	Length	Mark	Туре	Profile	Cour	nt Lengt
	idge 0x143		1	86 5/8"		Eave Edging 8x90		4	65 3/16"
	eam ox143		2	86 5/8"		Roof Fascia 8x115		4	65 3/16"
4 8.B R			2	86 5/8" 63 9/16"	RR1 F		nt	2	65 3/16" 86 5/8"

Denver 1 11/8" (1101/4"x707/8") List of all items 2

	Wall 1					W	'all 2
Mark	Profile	Count	Cut Length		Mark	Profile	Cou
1BL 1	28x57	2	29 1/2"		2BL 1	28x57	1
1LG 1	28x114	30	29 1/2"		2LG 1*	28x114	1
1LG 2*	28x114	1	31 1/4"		2LG 2*	28x114	1
1LG 3*	28x114	1	62 1/2"		2LG 3*	28x114	1
1LG 4*	28x114	1	93 13/16"		2LG 4*	28x114	1
1LG 5*	28x114	1	118 1/8"		2LG 5	28x114	15

			Cut
Mark	Profile	Count	Length
2BL 1	28x57	1	118 1/8"
2LG 1*	28x114	1	31 1/4"
2LG 2*	28x114	1	62 1/2"
2LG 3*	28x114	1	93 13/16"

* Gable - delivered premounted

118 1/8" 118 1/8"

Wall A				
Mark	Profile	Count	Cut Length	
ALG 1	28x114	15	78 3/4"	
ATL 1	28x119	1	86 5/8"	

				Cut
Ma	ark	Profile	Count	Length
	~	•		
BLC	1 נ	28x114	15	78 3/4"

Wall B

Log Profiles	
Profile	Profile

28x57	
28x114	
28x119	